

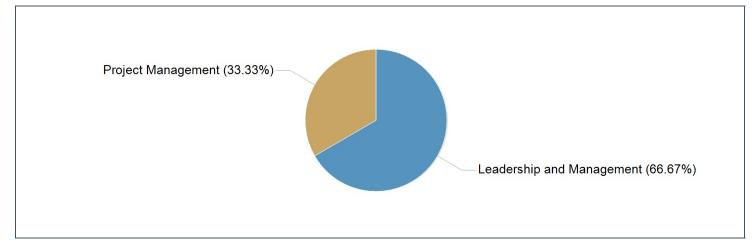
2023 Annual Performance Report

Instructor name: Kevin W. Johnson Domain: Leadership and Management, Project Management

Top 5 Most Frequently Taught Classes

CourseName	Count	Percentage
FPM 132 - Fundamentals of Contracting	1	33.33%
Leadership and Management Skills for Non-Managers	1	33.33%
Leadership Skills and Techniques	1	33.33%

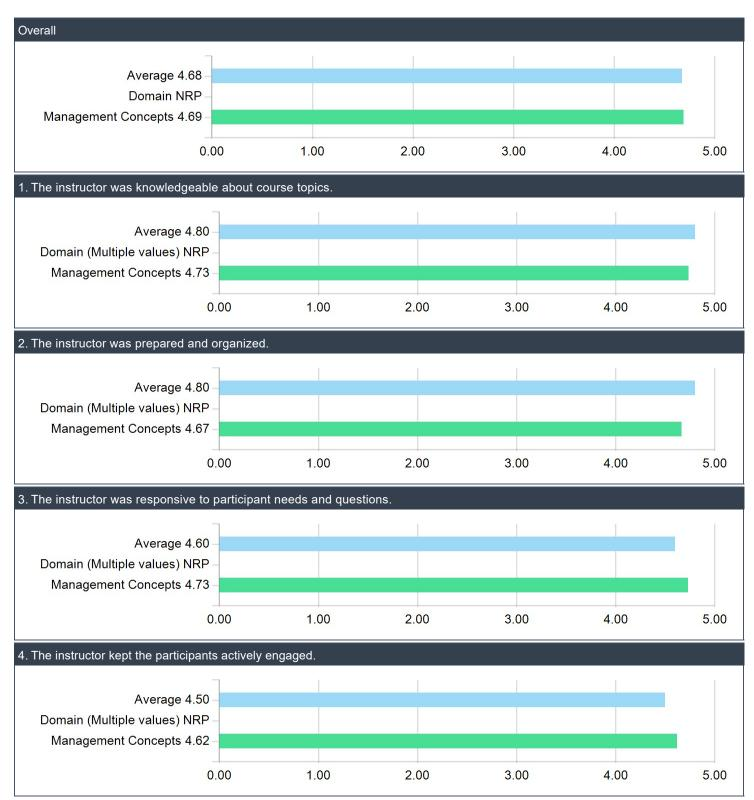
Percentage of Courses Taught by Domain



Instructor/Facilitator

Instructor/Facilitator

Note: Domain says NRP = No Response Provided or N/A if you taught across multiple domains.



2023 Annual Performance Report - Kevin Johnson

The instructor was knowledgeable about cours								
CourseName	N Instructor	Average Instructor	SA	А	N	D	SD	N/A
FPM 132 - Fundamentals of Contracting	6	4.67	66.67%	33.33%	0.00%	0.00%	0.00%	0.00%
Leadership and Management Skills for Non- Managers	2	5.00	100.00%	0.00%	0.00%	0.00%	0.00%	0.00%
Leadership Skills and Techniques	2	5.00	100.00%	0.00%	0.00%	0.00%	0.00%	0.00%
The instructor was prepared and organized.								
CourseName	N Instructor	Average Instructor	SA	А	N	D	SD	N/A
FPM 132 - Fundamentals of Contracting	6	4.67	66.67%	33.33%	0.00%	0.00%	0.00%	0.00%
Leadership and Management Skills for Non- Managers	2	5.00	100.00%	0.00%	0.00%	0.00%	0.00%	0.00%
Leadership Skills and Techniques	2	5.00	100.00%	0.00%	0.00%	0.00%	0.00%	0.00%
The instructor was responsive to participant ne	eds and question	ons.						
	N	Average				_		
CourseName	Instructor	Instructor	SA	A	N	D	SD	N/A
FPM 132 - Fundamentals of Contracting	6	4.67	66.67%	33.33%	0.00%	0.00%	0.00%	0.00%
Leadership and Management Skills for Non- Managers	2	4.00	0.00%	100.00%	0.00%	0.00%	0.00%	0.00%
Leadership Skills and Techniques	2	5.00	100.00%	0.00%	0.00%	0.00%	0.00%	0.00%
The instructor kept the participants actively eng	aged.							
CourseName	N Instructor	Average Instructor	SA	А	N	D	SD	N/A
FPM 132 - Fundamentals of Contracting	6	4.50	66.67%	16.67%	16.67%	0.00%	0.00%	0.00%
Leadership and Management Skills for Non- Managers	2	4.50	50.00%	50.00%	0.00%	0.00%	0.00%	0.00%
Leadership Skills and Techniques	2	4.50	50.00%	50.00%	0.00%	0.00%	0.00%	0.00%
Overall of All Questions								
CourseName	N Instructor	Average Instructor		A	N	D	SD	N/A
	24	4.63	66.67%	29.17%	4.17%	0.00%	0.00%	0.00%
FPM 132 - Fundamentals of Contracting	24	1.00						
FPM 132 - Fundamentals of Contracting Leadership and Management Skills for Non- Managers	8	4.63	62.50%	37.50%	0.00%	0.00%	0.00%	0.00%

Would you recommend this instructor to others who want to take this course?

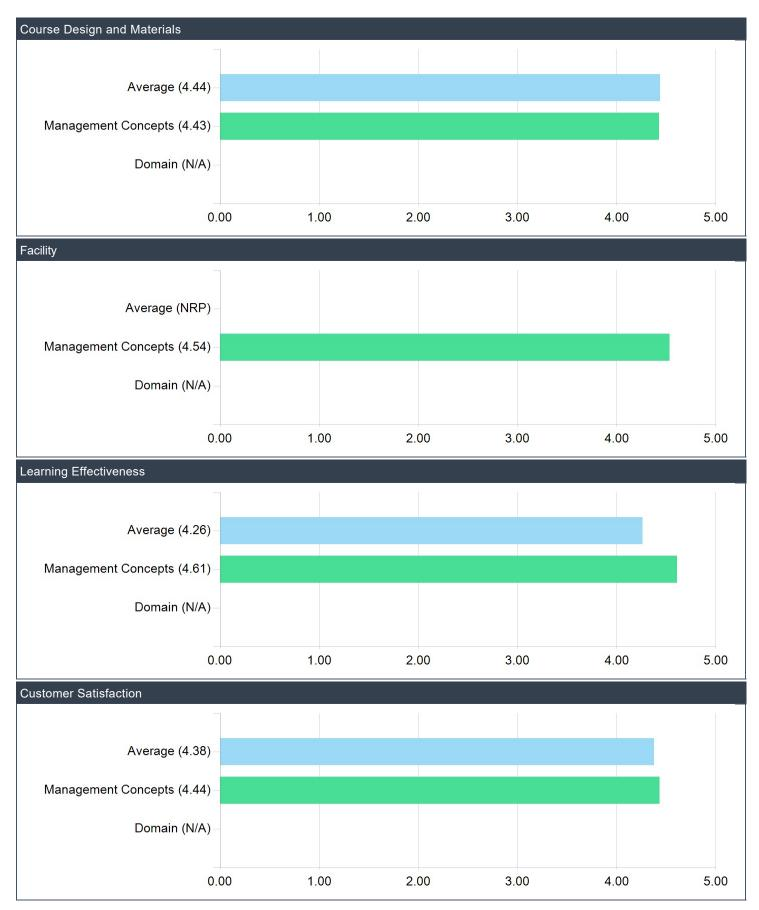
Would you recommend this instructo this course?	r to others who	want to take
Options	Count	Percentage
Yes	10	100.00%
No	0	0.00%

Summary of Ratings by Category

Competency	Average
Instructor/Facilitator	4.68
Course Design and Materials	4.44
Facility	NRP
Learning Effectiveness	4.26
Customer Satisfaction	4.38
Virtual/Remote Environment	4.26
Total Score	4.40

Summary of Category Scores

Note: Domain says "N/A" if you taught across multiple domains. NRP = No Response Provided.



2023 Annual Performance Report - Kevin Johnson



Additional Comments

Any other comments?

Comments

4001-USSS-23006 / Leadership Skills and Techniques - Kevin Johnson: I had some internet issues.

236878003 / FPM 132 - Fundamentals of Contracting - Kevin Johnson: Really enjoyed Kevin, he was extremely knowledgeable and respectful of student questions and comments.

Report Criteria

Scale: 1 Low 5 High

Scale Header Abbreviations: SA = Strongly Agree; A = Agree; N = Neither Agree nor Disagree; D = Disagree; SD = Strongly Disagree; N/A = Not Applicable.

Report Notes

This report summarizes the questions, question categories, and average scores, along with the frequency distribution of responses, for all evaluations submitted. N counts may vary. This merely indicates that respondents may not have answered all the questions on the evaluation.